

Poster Reprint

**ASMS 2019** WP301

# Off-Line Hydrogen Cleaning of GC/MS Ion Source Increases Sample Throughput for Pesticides in Foods

Jochen Stoeppler <sup>1</sup>; Joerg Riener <sup>2</sup>; Klaus Wilmers<sup>1</sup>; Thorsten Bernsmann <sup>1</sup>; Courtney Milner <sup>3</sup>

<sup>1</sup>Chemisches und Veterinäruntersuchungsamt Münsterland-Emscher-Lippe (CVUA-MEL), Muenster, Germany<sup>; 2</sup> Agilent Technologies, Waldbronn,

# Germany; <sup>3</sup> Agilent, Santa Clara, CA

#### Introduction

The QuEChERS (Quick, Easy, Cheap, Effective, Rugged and Safe) extraction approach has streamlined pesticides in foods analysis by hyphenated mass spectrometry. With speed and ease, however, comes the challenge of high-matrix samples that can adversely affect the performance of the instrument over time and, thus, increase maintenance requirements. Triple quadrupole GC/MS/MS analysis in a high-throughput laboratory may require that the ion source be cleaned as often as every few weeks. This maintenance interval may be extended by an integrated hardware option which allows for either simultaneous or off-line cleaning by hydrogen. The use of off-line cleaning with hydrogen (between analytical runs) was found to be optimal for pesticides in foods and increased the interval between source cleanings by several-fold.

#### Experimental

#### Instrument conditions

Run Time	40.5 min.	Front MM Inlet He		<u>Column #1</u>	
Post Run Time	2 min.	(Initial)	60 °C	(Initial)	1.1914 mL/min
		Hold Time	0.35 min	Post Run	-6 mL/min
<u>Oven</u>		Post Run	310 °C	Rtx-5Ms w/Integra-Guard 1	5m + 5m Pre-column
Temperature		Program		20 m x 250 μm x 0.25 μm	
(Initial)	60 °C	#1 Rate	900 °C/min	In	Front MM Inlet He
Hold Time	1 min	#1 Value	280 °C	Out	Backflush EPC
Post Run	310 °C	#1 Hold Time	15 min	(Initial)	60 °C
		#2 Rate	900 °C/min	Pressure	13.291 psi
Program		#2 Value	300 °C	Flow	1.1914 mL/min
#1 Rate	40 °C/min	#2 Hold Time	1 min	Average Velocity	27.983 cm/sec
#1 Value	120 °C			Holdup Time	1.1912 min
#1 Hold Time	0 min	Mode	Solvent Vent		
#2 Rate	5 °C/min	Pressure	On 13.291 psi	<u>Column #2</u>	
#2 Value	310 °C	Total Flow	On 54.191 mL/min	(Initial)	1.3914 mL/min
#2 Hold Time	0 min	Septum Purge Flow	On 3 mL/min	Post Run	6.4 mL/min
		Septum Purge Flow Mode	Switched	Rtx-5Ms w/Integra-Guard	
He Quench Gas	On 2.25 mL/min	2 min (Post Run Total Flow)	25 mL/min	15 m x 250 μm x 0.25 μm	
N2 Collision Gas	On 1.5 mL/min	Gas Saver	On 20 After 4 min mL/min	In	He Backflush EPC
		Purge Flow to Split Vent	50 mL/min at 1.5 min	Out	MSD
Injection Volume	1.5 μL	Vent Flow	25 mL/min per min	(Initial)	60 °C
Injection Type	2-layer Sandwich	Vent Pressure	6 psi Until 0.3 min	Pressure	4.4277 psi
L1 Airgap	0.2 μL	Cryo Use Temperature	200 °C	Flow	1.3914 mL/min
L2 Volume	0.5 μL	MCD Transfer Line (ALIX 2)	200 %	Average Velocity	61.093 cm/sec
L2 Airgap	0.2 µL	MSD Transfer Line (AUX 2)	280 °C	Holdup Time	0.40921 min

## Plots of concurrent dMRM Transitions acquired (left) and dwell times (right) during a 40 minute analysis





2



#### **dMRM Statistics**

Total MRMs	981	Minimum dwell time (ms)	3.43
Number of MRM groups	361	Maximum dwell time (ms)	132.5
Minimum concurrent MRMs	3	Minimum cycle time (ms)	124.67
Maximum concurrent MRMs	94		

#### Experimental

## Batch analysis of vegetable matrices

Samples of chard, apple, plum, peppers and spinach were extracted using a modified EN QuEChERS method. Food extracts were prepared and analyzed on the same day. Calibration curves were generated for each vegetable or fruit by spiking blank matrix with a standard mixture of 200 pesticide residues. ISTD Tris[2-chloro-1-(chloromethyl) ethyl]phosphate (TDCPP) was added at a final concentration of 100 ppb. Analyte protectant solutions as described in the official food testing regulation (3-ethoxy-

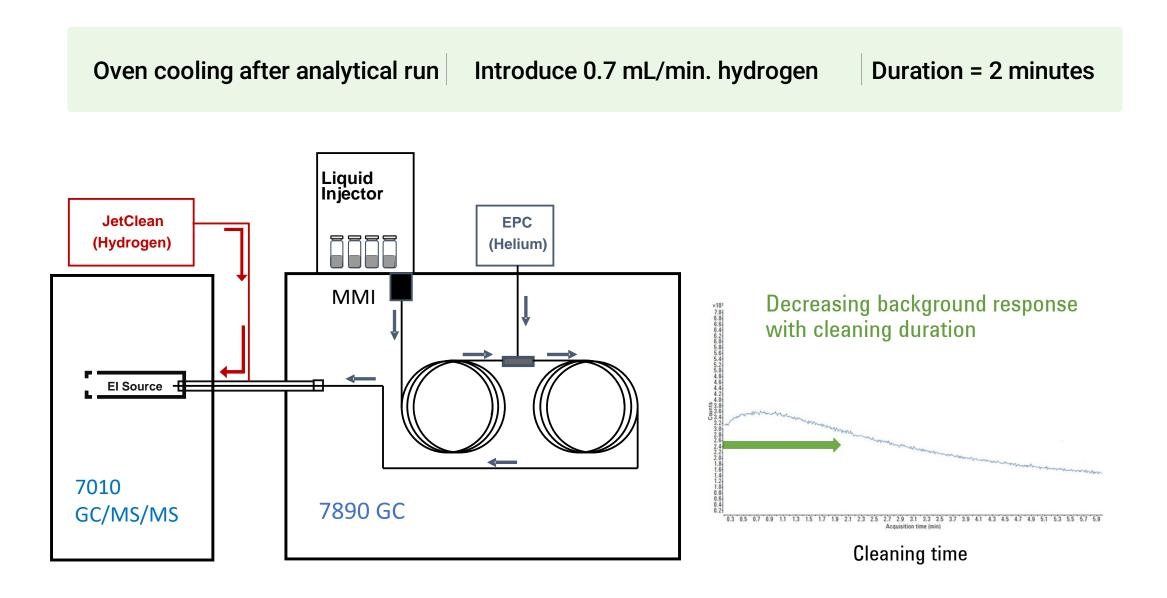


3

1,2-propane diol, sorbitol, D-(-)-gluconic acid  $\delta$ -lactone, and shikimic acid) were co-injected at a volume of 0.5 µL using sandwich injection. The working calibration range was 5 – 250 ppb in vial. Sample batches for analysis including quality control checks were set up in sequences using bracketed calibration. The total number of injections for each batch was approximately 25, excluding solvent blanks. SANTE Guidelines were used as acceptance criteria.

## Off-line H2 cleaning during batch sequences of vegetable matrices

Sample analysis was carried out using triple quadrupole mass spectrometers equipped with a high efficiency or extractor source. The mass spectrometer was equipped with a hydrogen cleaning module, JetClean, which is fully integrated with software control. Off-line hydrogen cleaning, using Clean Only mode, was programmed into the software. Following column back flushing at the end of each run, hydrogen was introduced to exert a cleaning effect on the ion source:

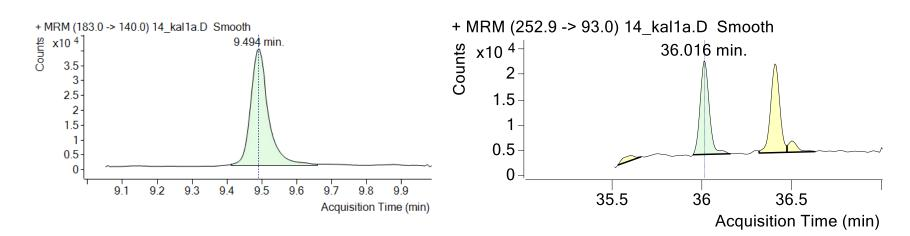


Instrument schematic (left). JetClean is a patented option that adds a controlled flow of hydrogen directly into the ion source to provide a cleaning action. The cleaning process occurs when the filaments are on and only affects the source. Cleaning can be done during the analysis (Acquire and Clean mode) or as a separate method following the analytical run (Clean Only mode). The latter case may take advantage of the fact that the oven is cooling during this time.

JetClean in Clean Only Mode (right). Trace for contaminating ion (or TIC may be used) showing decreasing signal during the cleaning process. Cleaning time is determined as part of method development and then may be applied on a routine basis.

#### Results

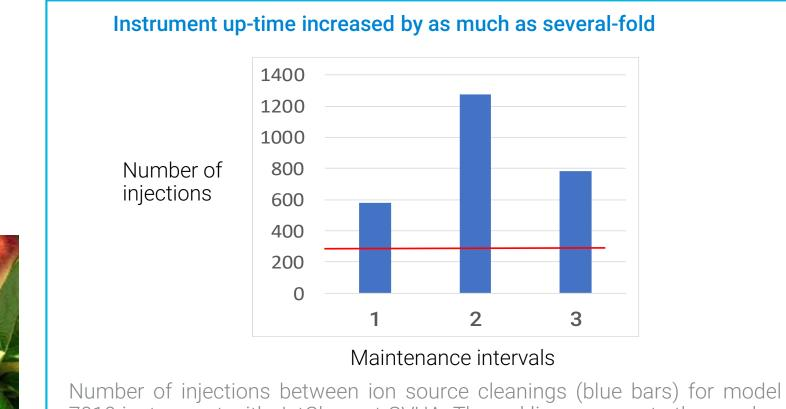
## Chromatograms for etridiazole and deltamethrin in plum at the low calibration level of 5 ppb





#### Longer maintenance interval durations for challenging residues analysis

The food matrices chard, plum, peppers and spinach are challenging in terms of the nature and amount of co-extractives that accumulate and activate the sample path, including the ion source. On one instrument, it was determined that 578, 1276 and 786 matrix injections, respectively, were made and passed batch performance criteria between source cleanings. This compares with 200-300 injections per maintenance interval expected if off-line cleaning were not used. Thus, instrument up-time was increased by as much as several-fold and associated cost-savings were realized.





7010 instrument with JetClean at CVUA. The red line represents the number of injections of challenging matrix that a laboratory might expect to perform between maintenance intervals when not using JetClean.

- JetClean is a patented option that provides *in situ* ion source cleaning using hydrogen.
- Cleaning occurs when the filaments are on and only affects the source.
- Acquire and Clean mode is done concurrently with the analysis.
- Clean Only mode may be used following the analysis without any increase in instrument cycle time.
- Instrument up-time was increased by as much as several-fold and associated cost-savings were realized when Clean Only mode was implemented in a food safety laboratory.

This information is subject to change without notice.

© Agilent Technologies, Inc. 2019 Published in USA, June 2, 2019

